


Championing your Career with Confidence

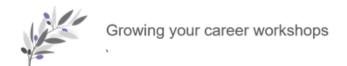
CONTENTS

Affirmations- Declaring Your Interests	. 2
Mentors and Sponsorship	
Your Elevator Pitch	
Network Assessment	. 6
Crafting and Maintaining your Individual Development Plan	. 7
Notes	Ç

AFFIRMATIONS- DECLARING YOUR INTERESTS

Write 5 I statements that tell others what you care about, or what you want others to know about your professional interests. Use starters like "I am, "I will", "I want"






MENTORS AND SPONSORSHIP

How to find a Mentor

- Finding the Right Mentor
 - Know your goals
 - Who do you look up to?
 - Do the research.
 - Be cognizant of your own network.
- Making the Ask
 - Have an elevator pitch ready.
 - Make sure it's the right fit before asking.
 - Mention what you like about the person's work

5 ways to find a sponsor

- Build on a mentoring relationship
- · Identify higher-ups who inspire you and introduce yourself
- Let the sponsor see you in action
- Ask questions and tactfully challenge the status quo
- And finally...ASK!



YOUR ELEVATOR PITCH

Elevator Pitch Activity How to Introduce Yourself


What is an elevator pitch?

Imagine stepping into an elevator and as the doors close, the person standing next to you says, "Hi, I'm a Recruiter that supports 'your dream school/unit/department'. Tell me about yourself." Are you prepared for an opportunity like this one? Are you able to concisely introduce yourself, your background, and your career aspirations in the time of a quick elevator ride --- 30 seconds or less? The best elevator pitches provide enough information and enthusiasm so that the other person wants to continue the conversation.

The Components of an Elevator Pitch

- (A) Who Are You?
 - Introduce yourself by sharing your name and place yourself in context by explaining what school you attend, your academic program, or where you currently work.
- (B) What Makes You Unique?
 - Make sure you mention qualities you possess that are unique and meaningful to the employer. This is also a place to talk about relevant accomplishments.
- (C) What Are Your Goals?
 - This lets employers know what you are looking for: an internship, parttime or full-time position. Do not be demanding but be straight forward that you are looking for new opportunity.


Now, use the components above to create your elevator pitch.			
Hello, my name is (A)	, and I'm current	ly (attending, enrolled in, working a	
(A) I believe	that my (B)	makes me unique and wil	
bring value to your organizatio	n. My goal is to (C)	•	



In Breakout (Alternate Roles)

- All- Draft your Elevator Pitch- ~3 min
- Person 1- Delivers Elevator Pitch (1:30 min)
- Person 2- Person receiving will then state back what they heard to check for clarity (1:30)
- Person 3- Silent Observer

When everyone has rotated through the roles, you can deliver/discuss feedback as a group (2-3 min)




NETWORK ASSESSMENT

- List the names of 10 Trusted Advisors, Mentors, Sponsors in your professional life
- What characteristics do they share? (e.g. industry, function, seniority, gender, race, geography)

How Diverse is your Network?

- What characteristics do they differ in?
- Are there gaps based on your professional interests?



CRAFTING AND MAINTAINING YOUR INDIVIDUAL DEVELOPMENT PLAN

Individual Professional Development Plan Sample

Self-assessment

- Currently a specialist but would like to move into a project management role.
- Currently have good interpersonal and communication skills.
- Need to improve my leadership and time-management skills.

Goals

- Increase my salary by 30%.
- Earn a promotion to be a project manager.

Strategies


- Find a management mentor.
- Accept increased responsibilities in my current job.
- Complete a project management seminar.
- Complete at least two leadership courses.
- Learn specific coaching techniques.

Resources

- Project Management Institute
- Videos on different project management methods
- Local project manager association

Timeline

- In one month: ask to lead the team for a small project.
- In two months: secure a mentor.
- In three months: enroll in project management courses.
- In one year: ask for project management promotion.



NOTES